The Annual Quality Assurance Report (AQAR) of the **Internal Quality Assurance Cell (IQAC)**

<u>2017-18</u>

1. Profile of the College:

Name and address of the College: Govt. College for Women, Faridabad, Sector 16-A, Faridabad (Haryana)

2. For Communication		
Name	Telephone	Mobile No
Principal: Dr(Smt) Bhagwati Rajput	0129-4074616,	9213379193
	0129-22846116	
Vice-Principal: Mrs. Deepak Vinayak	-do-	9873094398
Steering Committee Co-ordinator :	-do-	9818175824
Mrs. Sonal Gupta		

3. Telephone No: 0129-4074616

Email ID: principalgcwfbd@gmail.com

The Annual Quality Assurance Report (AQAR) of the IQAC

All NAAC accredited institutions will submit an annual self-reviewed progress report to NAAC, through its IQAC. The report is to detail the tangible results achieved in key areas, specifically identified by the institutional IQAC at the beginning of the academic year. The AQAR will detail the results of the perspective plan worked out by the IQAC. (*Note: The AQAR period would be the Academic Year. For example, July 1, 2012 to June 30, 2013*)

Part – A

AQAR for the year (for example 2013-14)

2017-2018

I. Details of the Institution

1.1 Name of the Institution	Govt College For Women		
1.2 Address Line 1	Sector 16-A		
Address Line 2	Faridabad		
	Faridabad		
City/Town			
State	Haryana		
Sector			
Pin Code	121002		
Institution e-mail address	principalgcwfbd@gmail.com		
Contact Nos.	0129-4074616, 0129-2284616		
	Dr. Bhagwati Rajput		
Name of the Head of the Institut	ion:		
Tel. No. with STD Code:			
rei, no. with STD Coue:	0129-2284616		
Mobile:	9213379193		
	7413317173		

Name of the IQAC Co-ordinator:	Ms Deepak Vinayak
Mobile:	9873094398
IQAC e-mail address:	principalgcwfbd@gmail.com
1.3 NAAC Track ID (For ex. MHCO	<i>GN 18879</i>) HRCOGN10262
OR	<u></u>
1.4 NAAC Executive Committee No. (For Example EC/32/A&A/143 da	
This EC no. is available in the rig of your institution's Accreditation	
	www.highereduhry.com
1.5 Website address:	www.nigneredunry.com
1.5 Website address:	http://www.highereduhry.com/

For ex. http://www.ladykeanecollege.edu.in/AQAR2012-13.doc

1.6 Accreditation Details

Sl. No. Cycle	Grade	CGPA	Year of	Validity	
SI. NO.	Cycle	Grade	COFA	Accreditation	Period
1	1 st Cycle	C++	65.20	2003	5 years
2	2 nd Cycle	В	2.49	2015	5 years
3	3 rd Cycle				
4	4 th Cycle				

1.7 Date of Establishment of IQAC : DD/MM/YYYY

30.03.2009

1.8 Details of the previous year's AQAR submitted to NAAC after the latest Assessment and Accreditation by NAAC (*(for example AQAR 2010-11submitted to NAAC on 12-10-2011)*

- i. AQAR _2008-09 submitted to NAAC on 13/01/2010
- ii. AQAR _2009-10 submitted to NAAC on 15/12/2012
- iii. AQAR 2010-11submitted to NAAC on 15/12/2012 in old format
- AQAR 2011-12 submitted to NAAC on 15/12/2012 in old format and on 17/05/2014 in new format
- v. AQAR 2012-13 submitted to NAAC on 10/05/2014 in old format and on 17/05/2014 in new format
- vi. AQAR 2013-14 submitted to NAAC on 14/01/2015 in new format
- vii. AQAR 2014-15 submitted to NAAC on 19/03/2016 in new format
- viii. AQAR 2015-16 submitted to NAAC on 30.10.2017 in new format
- ix. AQAR 2016-17 submitted to NAAC on 15.11.2017 in new format
- 1.9 Institutional Status

University	State - Central Deemed Private
Affiliated College	Yes
Constituent College	Yes No
Autonomous college of UGC	Yes No
Regulatory Agency approved Insti	tution Yes 🖌 No
(eg. AICTE, BCI, MCI, PCI, NCI)	
Type of Institution Co-education	on Men Women
Urban	Rural Tribal
Financial Status Grant-in-a	aid \checkmark UGC 2(f) \checkmark UGC 12B \checkmark
Grant-in-aic	I + Self Financing Totally Self-financing
1.10 Type of Faculty/Programme	
Arts Science	Commerce Law PEI (Phys Edu)
TEI (Edu) 🗌 Engineering	g Health Science Management
Others (Specify)	BAJMC(journalism &mass comm. BTTM(Travel & Tourism Management)

 1.11 Name of the Affiliating University (for the Colleges)
 Maharishi Dayanand
University,Rohtak

 1.12 Special status conferred by Central/ State Government-- UGC/CSIR/DST/DBT/ICMR etc

 Autonomy by State/Central Govt. / University

University with Potential for Excellence	UGC-CPE
DST Star Scheme	UGC-CE
UGC-Special Assistance Programme	DST-FIST
UGC-Innovative PG programmes	Any other (<i>Specify</i>)
UGC-COP Programmes	

2. IQAC Composition and Activities

2.1 No. of Teachers	05
2.2 No. of Administrative/Technical staff	02
2.3 No. of students	02
2.4 No. of Management representatives	NA
2.5 No. of Alumni	02
2. 6 No. of any other stakeholder and	
community representatives	02
2.7 No. of Employers/ Industrialists	00
2.8 No. of other External Experts	02
2.9 Total No. of members	15

2.10 No. of IQAC meetings held	04
2.11 No. of meetings with various stakeholders	: No. Faculty 1
Non-Teaching Staff Students 1	Alumni 1 Others students 1
2.12 Has IQAC received any funding from UG	C during the year? Yes No
If yes, mention the amount	
2.13 Seminars and Conferences (only quality re-	elated) NIL
(i) No. of Seminars/Conferences/ Worksh	ops/Symposia organized by the IQAC
Total Nos. NIL International	National State Institution Level
(ii) Themes NA	
2.14 Significant Activities and contributions m	ade by IQAC

Collection and maintenance of record, holding meetings for quality assessment & improvement in infrastructure and verification of the API Scores of Assistant Professors for the next Grade.

The plan of action chalked out by the IQAC in the beginning of the year towards quality

enhancement and the outcome achieved by the end of the year *

Plan of Action	Achievements
 Construction of New Class Rooms. Infrastructure up gradation and repair work to be carried out. College Magazine to be published to give opportunity to students to polish their creativity and writing skills. Workshop for personality development and communication skill to be organized for final year students to facilitate their placements in various companies. Educational tours to be organized to give exposure to students. Guide and supervise students for participation in extracurricular activities to help polish their personality. 	 Rusa Academic Block Constructed. Construction of Approach Road from main Gate to Porch and guard room. Upgradation of Computer labs with two Online UPS, Computers, Printers. Digital podium installed in Seminar hall. Furniture for RUSA Block. Science Psycho lab upgradation with equipments of 1.5 lakh. Five New Smart classrooms. College Magazine "Ankurita" Published. Passport Facility for final year students. Two Educational Trips-Delhi and Jaipur. Workshops under Placement cell. Participation of students in 2 Job Fairs. Participation of students in Youth Festival Participation of students in Sports Activities.
* Attach the Academic Calendar of the year of	is Annexure.

Part – B

Criterion – I

I. Curricular Aspects

Level of the Programme	Number of existing Programmes	Number of programmes added during the year	Number of self-financing programmes	Number of value added / Career Oriented programmes
PhD				
PG				
UG	06			03
PG Diploma				
Advanced Diploma				
Diploma				
Certificate				
Others				
Total	06			03
Interdisciplinary				
Innovative				

1.1 Details about Academic Programmes

1.2 (i) Flexibility of the Curriculum: CBCS/Core/Elective option / Open options (ii) Pattern of programmes:

	Pattern		Number of programmes
	Semester	06	
	Trimester		
	Annual		
1.3 Feedback from stakeholders* (On all aspects)	Alumni 🖌 Pa	arents	Employers Students
Mode of feedback :	Online Ma	inual	Co-operating schools (for PEI)
*Please provide an analysis of the fee	edback in the Annexu	re	

1.4 Whether there is any revision/update of regulation or syllabi, if yes, mention their salient aspects.

Syllabi is designed and revised at university level

1.5 Any new Department/Centre introduced during the year. If yes, give details.

NIL

Criterion – II

2. Teaching, Learning and Evaluation

2.1 Total No. of	Total	Asst. Professors	Associate Professors	Professors	Others
permanent faculty	23	15	08		

2.2 No. of permanent faculty with Ph.D.

2.3 No. of Faculty Positions Recruited (R) and Vacant (V) during the year	Asst. Professors		Associate Professors		Professors		Others		Total	
	R	V	R	V	R	V	R	V	R	V
	02								02	

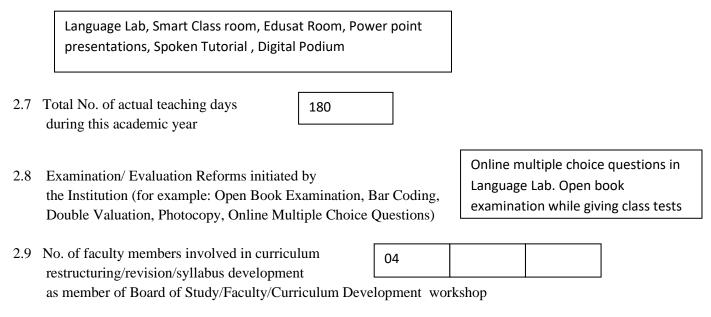
2.4 No. of Guest and Visiting faculty and Temporary faculty GF-NIL VF-18

04

2.5 Faculty participation in conferences and symposia:

No. of Faculty	International level	National level	State level
Attended Seminars/			
Presented papers	02 (Poonam Almadi)		
Resource Persons			
Ref .Course	Nil	Nil	Nil

2.6 Innovative processes adopted by the institution in Teaching and Learning:



2.10 Average percentage of attendance of students



2.11 Course/Programme wise distribution of pass percentage :

BA RESULT

Results For BA 1st Sem Dec 2016

Sub	Total	Appear	Pass	Fail	C.Pass%	U.Pass%	Diff.
English	219	206	127	79	61.65%	58.41%	+3.24%
Hindi	219	206	148	58	71.84%	55.95%	+15.89%
Sanskrit	14	14	09	05	64.28%	71.98%	-7.7%
History	56	56	27	29	48.21%	54.42%	-6.21%
Pol. Science	54	54	31	23	57.40%	49.75%	+7.65%
Eco	51	51	21	30	41.17%	40.18%	+0.99%
Sociology	48	48	39	09	81.25%	68.02%	+13.23%
Geog	49	49	35	14	71.42%	58.22%	+13.2%
Psy.	43	43	27	16	62.79%	61.77%	+1.02%
MV	20	20	16	04	80.00%	32.87%	+47.13%
MI	19	19	17	02	89.47%	28.16%	+61.31%
Home Science	49	49	20	29	40.81%	66.01%	-25.2%
Physical	32	32	25	07	78.12%	24.80%	+62.32%

Sub	Total	Appear	Pass	Fail	C.Pass%	U.Pass%	Diff.
English	188	188	73	115	38.82%	36.03%	+2.79%
Hindi	188	188	173	15	92.02%	64.67%	+27.35%
Sanskrit(E)	25	25	20	05	80.00%	83.68%	-3.68%
History	39	39	35	04	89.74%	70.11%	+19.63%
Pol. Science	57	57	57	-	100%	58.11%	+41.89%
Eco	38	38	18	20	47.36%	55.43%	-8.07%
Sociology	54	54	35	19	64.81%	46.51%	+18.3%
Geog	39	39	33	06	84.61%	58.78%	+25.83%
Psy.	37	37	32	05	86.48%	62.21%	+24.27%
MV	07	07	06	01	85.71%	64.02%	+21.80%
MI	15	15	14	01	93.33%	78.21%	+15.12%
Home Science	30	30	26	04	86.66%	80.44%	+6.22%
Physical	32	32	22	10	68.75%	63.81%	+4.94%

Results For BA 3rd Sem Dec 2016

Sub	Total	Appear	Pass	Fail	C.Pass%	U.Pass%	Diff.
English	144	144	36	108	25%	44.40%	-19.4%
Hindi	144	144	134	10	93.05%	69.52%	+23.53%
Sanskrit(E)	24	24	21	03	87.5%	84.06%	+2.99%
History	40	40	18	22	45%	64.03%	-19.03%
Pol. Science	46	46	46	-	100%	73.51%	+26.49%
Eco	20	20	19	01	95%	76.36%	+18.64%
Sociology	33	33	23	10	69.69%	54.59%	+15.1%
Geog	41	41	40	01	97.56%	72.38%	+25.18%
Psy.	28	28	25	03	89.28%	64.23%	+25.05%
MV	09	09	08	01	88.88%	84.85%	+4.03%
MI	16	16	16	-	100%	87.18%	+12.82%
Home Science	26	26	24	02	92.30%	70.81%	+21.49%

Results For BA 5th Sem Dec 2016

sub	total	appear	pass	fail	C pass %	Uni pass %	diff
English	144	144	63	81	43.75%	54.53%	-10.78%
Hindi	144	144	123	21	85.41%	68.69%	+16.72
Skt(E)	24	24	18	06	75%	75.13%	-0.13%
Hist	40	40	30	10	75%	74.46%	+0.54%
Pol. sci	46	46	42	04	91.30%	69.64%	+21.66%
Eco	20	20	08	12	20.60%	61.64%	-21.64%
Socio	33	33	26	07	78.78%	72.29%	+6.49%
Geog	45	45	30	15	66.66%	69.18%	-2.51%
psy	28	28	24	04	85.71%	71.58%	+14.13%
Music (v)	09	09	07	02	77.77%	87.84%	-9.76%
Music (I)	16	16	16	nil	100%	88.96%	+11.04%
H .sci	26	26	19	07	73.07%	74.46%	-1.39%

Result for BA 6th SEM may 2017

BBA RESULTS

Result for BBA 3rd sem Dec 2016

Subject Code	Total	Appear	Pass	Fail	C. Pass%
3001	78	72	67	05	93.05%
3002	78	72	70	02	97.22%
3003	78	72	70	02	97.22%
3004	78	72	69	03	95.83%
3005	78	72	68	04	94.44%
3006	78	72	68	04	94.44%

Result for BBA 5th sem Dec 2016

Subject	Total	Appear	Pass	Fail	C. Pass%	U. Pass%	Diff
5001	55	52	52	Nil	100%		
5002	55	52	52	Nil	100%		
5003	55	52	52	Nil	100%		
5004	55	52	52	Nil	100%		
5005	55	52	52	Nil	100%		
5006	55	52	52	Nil	100%		
5007	55	52	50	02	96.15%		

Result for BBA 1st sem Dec 2016

Subject	Total	Appear	Pass	Fail	C. Pass%	U. Pass%	Diff
1001	80	76	64	12	84.21%		
1002	80	76	29	47	38.15%		
1003	80	76	76	Nil	100%		
1004	80	76	42	34	55.26%		
1005	80	76	67	09	88.15%		
1006	80	76	63	13	82.89%		

Result for BBA 2nd sem May 2017

Subject	Total	Appear	Pass	Fail	C. Pass%	U. Pass%	Diff
2001	80	76	70	06	92.105	70.63%	+21.47%
2002	80	76	72	04	94.73%	62.31%	+32.42%
2003	80	76	73	03	96.65%	59.56%	36.49%
2004	80	76	56	20	73.68%	65.98%	07.7%
2005	80	76	72	04	94.73%	64.87%	29.86%
2006	80	76	50	26	65.78%	54.25%	11.53%

Result for BBA 4th sem May 2017

Subject	Total	Appear	Pass	Fail	C. Pass%	U. Pass%	Diff
4001	78	72	71	01	98.61%	66.76%	+31.85%
4002	78	72	72	Nil	100%	84.83%	+15.17%
4003	78	72	61	11	84.72%	76.78%	+07.94%
4004	78	72	70	02	97.22%	80.90%	+16.32%
4005	78	72	63	02	87.5%	71.11%	+16.39%
4006	78	72	65	07	90.27%	80.15%	+10.12%

BSC RESULTS

Result for BSC 5th sem Dec 2016

Subject	Total	Appear	Pass	Fail	C. Pass%	U. Pass%	Diff
Chem	68	66	57	09	86.36%	65.65%	+20.71%
Maths	68	66	50	16	75.75%	66.54%	+9.21%
Physics	68	66	53	13	80.30%	65.34%	+14.96%

Result for BSC 3rd sem Dec 2016

Subject	Total	Appear	Pass	Fail	C. Pass%	U. Pass%	Diff
Skt	77	72	72	Nil	100%	94.42%	+5.58%
Chem	77	72	48	24	66.66%	76.82%	-10.16%
Maths	77	72	66	06	91.66%	82.26%	+9.4%
Physics	77	72	67	05	93.05%	71.67%	+21.38%

Result for BSC 4th sem May 2017

Subject	Total	Appear	Pass	Fail	C. Pass%	U. Pass%	Diff
Skt	77	72	72	Nil	100%	93.92%	+06.08%
Chem	77	72	68	04	94.44%	72.56%	+21.85%
Maths	77	72	52	20	72.22%	54.16%	+18.06%
Physics	77	72	67	05	93.05%	64.65%	+28.4%

Result for BSC 6th sem May 2017

Subject	Total	Appear	Pass	Fail	C. Pass%	U. Pass%	Diff
Chem	68	66	66	Nil	100%	77.49%	+22.51%
Maths	68	66	65	01	98.48%	80.45%	+18.03%
Physics	68	66	60	06	90.90%	68.23%	+22.67%

BAJMC RESULT

RESULTS FOR BAJMC 2SEM MAY 2016

subject	TOTAL	APPEAR	PASS	FAIL	С	UNI	DIFF
					PASS%	PASS%	
106	26	22	22		100%	72.06%	+27.94%
107	26	22	20	02	90.90%	53.68%	+37.22%
108	26	22	04	18	18.18%	58.82%	-40.64%
109	26	22	21	01	95.45%	73.53%	+21.92%
110	26	22	20	02	90.90%	58.09%	+32.81%
EVS	26	22	22		100%		

RESULTS FOR BJMC 6 SEM MAY 2017

SUB	TOTAL	APPEAR	PASS	FAIL	С	UNI	DIFF
					PASS%	PASS%	
BJ 126	12	11	11	NIL	100%		
BJ 127	12	11	11	NIL	100%		
BJ 128	12	11	11	NIL	100%		
BJ 129	12	11	11	NIL	100%		
BJ 130	12	11	11	NIL	100%		

RESULTS FOR BAJMC 1SEM DEC2016

SUB	TOTAL	APPEAR	PASS	FAIL	C PASS	UNI	DIFF
					%		
BAJ101	15	15	13	02	86.66%		
BAJ102	15	15	10	05	66.66%		
BAJ103	15	15	04	11	26.66%		
BAJ104	15	15	15	NIL	100%		
BAJ105	15	15	14	01	93.3%		

RESULTS FOR BAJMC 5SEM DEC2016

SUB	TOTAL	APPEAR	PASS	FAIL	С	UNI	DIFF
					PASS%	PASS %	
BJ 121	12	11	11	NIL	100%	89.47%	+10.53%
BJ122	12	11	11	NIL	100%	97.37%	+2.63%
BJ123	12	11	11	NIL	100%	97.37%	+2.63%
BJ124	12	11	11	NIL	100%	97.37%	+2.63%
BJ125	12	11	11	NIL	100%	97.37%	+2.63%

Results For BAJMC 3rd Sem Dec2016

Sub	Total	Appear	Pass	Fail	C.Pass%	U.Pass%	Diff.
BJ111	26	22	20	02	90.90%	48.80%	+42.1%
BJ112	26	22	14	08	63.63%	35.20%	+28.43%
BJ113	26	22	22	Nil	100%	75.20%	+24.80%
BJ 114	26	22	22	Nil	100%	70.40%	+29.60%
BJ115	26	22	22	Nil	100%	68.80%	+31.2%

Results For BAJMC 4th Sem May 2017

Sub	Total	Appear	Pass	Fail	C.Pass%	U.Pass%	Diff.
BJ116	26	21	14	07	66.66%		
BJ117	26	21	21	Nil	100%		
BJ118	26	21	21	Nil	100%		
BJ 119	26	21	21	Nil	100%		
BJ120	26	21	21	Nil	100%		

Results For BAJMC 2nd Sem May 2017

Sub	Total	Appear	Pass	Fail	C.Pass%	U.Pass%	Diff.
BAJ106	15	15	12	03	80%	32.06%	
BAJ107	15	15	14	01	93.33%	34.35%	
BAJ108	15	15	11	04	73.33%	49.62%	
BAJ 109	15	15	13	02	86.66%	51.15%	
BAJ110	15	15	14	01	93.33%	51.91%	

BCOM RESULTS

Results for BCom 2nd sem May 2017

Subject	Total	Appear	Pass	Fail	C. Pass%	U. Pass%	Diff
C201 F/A	172	168	165	03	98.21%	71.17%	+27.04%
C202 Bus. Maths	172	168	105	63	62.5%	48.01%	+14.49%
C203 Bus. Eco	172	168	164	04	97.61%	61.16%	+36.45%
C204 Bus. Mgt.	172	168	165	03	98.21%	72.56%	+25.65%
C205 Bus. EVS	172	168	154	14	91.66%	67.78%	+23.88%
C206 BOC	172	168	165	03	98.21%	72.60%	+25.61%
EVS	172	168	168	nil	100%	nil	nil

RESULT FOR B.COM 5TH SEM DEC 2016

sub	total	appear	pass	fail	c.pass%	Uni.pass	Diff
C-501	162	160	150	10	93.75%	60.15%	+33.6%
c-502	162	160	96	64	60%	66.57%	-6.57%
c-503	162	160	124	36	77.5%	72.04%	+5.46%
c-504	162	160	149	11	93.12%	67.34%	+25.78%
c-505	162	160	158	02	98.75%	76.86%	+21.89%
c-506	162	160	139	21	86.87%	71.05%	+15.82%

Subject	Total	Appear	Pass	Fail	C. Pass%	U. Pass%	Diff
C601	162	160	126	34	78.75%		
C602	162	160	159	01	99.37%		
C603	162	160	109	51	68.12%		
C604	162	160	155	05	96.87%		
C605	162	160	157	03	98.12%		
C607	162	160	158	02	98.75%		

Results for BCom 6th sem May 2017

RESULT FOR 1ST SEM DEC 2016

sub	total	Appear	Pass	Fail	C pass %	Uni pass	Diff
						%	
C101	172	168	118	50	70.23%	51.40%	+18.83%
C102	172	168	60	108	35.71%	51.28%	-16.17%
C103	172	168	112	56	66.66%	54.12%	+12.54%
C104	172	168	121	47	72.02%	66.76%	+5.26%
C105	172	168	166	02	98.80%	70.95%	+27.85%
C106	172	168	165	03	98.21%	65.64%	+33.17%

RESULT FOR 3RD SEM DEC 2016

sub	total	Appear	Pass	Fail	C pass %	Uni pass	Diff
						%	
C 301	172	166	103	63	62.04%	64.93%	-2.89%
C 302	172	166	85	81	51.20%	55.51%	-4.31%
C 303	172	166	86	80	51.80%	71.44%	-19.14%
C 304	172	166	162	04	97.59%	79.26%	+18.33%
C 305	172	166	131	35	78.91%	67.24%	+11.67%
C 307	172	166	161	05	96.98%	79.75%	+17.23%

RESULTS FOR BCOM 4TH SEM MAY 2017

SUB	TOTAL	APPEAR	PASS	FAIL	C	UNI	DIFF
					PASS%	PASS%	
C 401	172	166	144	22	86.74%	65.62%	+21.12%
C 402	172	166	116	50	69.87%	65.85%	+4.02%
C 403	172	166	163	03	98.19%	74.93%	+23.26%
C 404	172	166	162	04	97.59%	78.58%	+22.01%
C 405	172	166	118	48	71.08%	74.63%	-3.55%
C 408	172	166	162	04	97.59%	79.65%	+17.94%

Results for BTTM 5TH semester Dec 2016

sub	total	appear	pass	fail	C pass-1	Uni pass	diff
1501	28	24	13	11	54.16%	65.05%	-10.89%
1502	28	24	24	nil	100%	93.20%	6.8%
1503	28	24	22	02	91.66%	76.70%	14.96%
1504	28	24	19	05	79.16%	65.05%	14.11%
1505	28	24	23	01	95.83%	88.35%	+7.48%
1506	28	24	21	03	87.5%	73.79%	+13.71%

Results for BTTM 6th semester may 2017

24 students field trip report submitted and all

Sub	total	appear	pass	fail	C pass	Uni pass	Diff
					%	%	
BTT 301	33	23	22	01	95.65%	85.71%	+9.95%
302	33	23	21	02	91.30%	73.11%	+18.19%
303	33	23	12	11	52.17%	71.43%	-19.16%
304	33	23	23	nil	100%	86.55%	+13.45%
305	33	23	22	01	95.65%	84.87%	+10.78%
306	33	23	13	10	56.52%	43.70%	+12.82%

Results for BTTM 3rd semester Dec 2016

Results for BTTM 1st sem dec 2016

sub	total	Appear	pass	fail	C pass %	Uni pass%	diff
Basics of tourism	24	23	08	15	34.78%	37.35%	
Tourism products of india (natural)	24	23	15	08	65.21%	43.98%	+21.23%
Adventure tourism (air based)	24	23	20	03	86.95%	60.84%	+26.11%
Geography of tourism	24	23	17	06	73.91%	49.40%	+24.51%
Application of computer	24	23	20	03	86.95%	59.04%	+27.91%
Personality of development	24	23	23	nil	100%	65.06%	34.4%

Sub	Total	appear	pass	fail	C pass %	Uni pass %	diff
BT201	24	22	18	04	81.81%	52.90%	
202	24	22	16	06	72.72%	64.49%	
203	24	22	19	03	86.36%	68.12%	
204	24	22	22	-	100%	68.12%	
205	24	22	14	08	63.63%	47.10%	
206	24	22	19	03	86.36%	35.51%	
207	24	22	22	00	100%	92.63%	
208	24	22	20	02	90.90%	66.67%	

Results for BTTM 2nd SEM may 2017

sub	total	appear	pass	fail	C pass %	Uni pass	diff
						%	
401	33	23	21	02	91.30%	85.47%	+5.83%
402	33	23	21	02	91.30%	82.05%	+9.25%
403	33	23	23	-	100%	88.89%	+11.11%
404	33	23	23	-	100%	93.16%	+6.84%
405	33	23	23	-	100%	80.32%	+19.68%
406	33	23	23	-	100%	80.34%	+19.66%

Results for BTTM 4th sem may 2017

	Tota						Diffrenc
Sub	I	APP	Pass	Fail	C.Pass	U.Pass	е
English	191	191	68	123	35.60%	50.15%	-14.55%
Hindi	191	191	119	72	62.30%	65.58%	-3.28%
Skt	14	14	14	Nil	100.00 %	73.85%	26.15
History	48	48	46	2	95.83%	49.73%	46.1
Polscienc e	49	49	45	4	91.83%	70.47%	21.36
Eco	46	46	26	20	56.52%	46.23%	10.29
Soclogy	42	42	39	3	92.85%	67.11%	25.74
Geograph y	39	39	33	6	84.61%	63%	21.61
Psylogy	38	38	38	Nil	100.00 %	72.89%	27.11
Music-V	18	18	17	1	94.44%	80.75%	13.69
Music-I	18	18	18	Nil	100.00 %	78.82%	21.18
H.science	43	43	37	6	86.04%	83.81%	2.23
Physical	27	27	22	5	81.48%	66.31%	15.17

Results for B.A 4th Sem May 2018

Results for BTTM 1ST Sem Dec-2017

	Tota						Diffrenc
Sub	1	Pass	Fail		C Pass%	U Pass	е
BTT 101	31	29		2	93.54%	76.07%	17.47%
BTT 102	31	28		3	90.32%	68.71%	21.86%
BTT 103	31	27		4	87.09%	74.23%	12.86%
BTT 104	31	24		7	77.41%	68.12%	9.26%
BTT 105	31	30		1	96.77%	77.30%	19.47%
					100.00		
BTT 106	31	31		0	%	84.66%	15.34%

Rusults For B.sc 2nd Sem May 2017

	Tota						Diffrenc
Sub	I	APP	Pass	Fail	C.Pass	U Pass%	е
English	72	67	67	nil	100%	76.81%	23.19%
Chemestr							
У	72	67	54	13	80.59%	59.39%	21.20%
maths	72	67	19	48	28.35%	41.02%	12.67%
Physics	72	67	41	26	61.19%	38.20%	22.99%

Rusults for BA 2nd Sem May 2017

	Tota						Diffrenc
sub	I	Арр	Pass	Fail	C.Pass	U Pass	е
English	216	216	103	103	50%	43.01%	6.99%
Hindi	216	216	65	141	31.55%	53.82%	22.57%
SKt	14	14	11	3	78.57%	62.39%	16.18%
History	56	56	21	35	37.50%	47.80%	10.3%
Pol							
science	54	54	34	20	62.96%	54.53%	8.43%
Eco	51	51	38	13	74.50%	44.22%	30.28%
Soglogy	48	48	35	13	72.91%	54.20%	18.71%
Geograpy	46	46	14	32	30.43%	49.03%	18.6%
psy	43	43	18	25	41.86%	49.96%	8.1%
music-v	20	20	16	4	80%	73.44%	6.56%
music-i	19	19	17	2	89.47%	71.84%	17.63%
H science	49	49	34	15	69.38%	67.38%	2.10%
phy	32	32	24	8	75%	64.20%	10.8%

Rusults For Bba 4th Sem May2018

	Tota						Diffrenc
Sub	I	Арр	Pass	Fail	C Pass	U pass	е
					100.00		
4001	76	76	76	nil	%	74.70%	25.3%
					100.00		
4002	76	76	76	nil	%	84.48%	15.32%
4003	76	76	72	4	94.73%	77.20%	22.53%
4004	76	76	61	15	80.26%	76.72%	3.54%
4005	76	76	75	1	98.68%	79.57%	19.11%
4006	76	76	62	14	81.57%	75.00%	6.57%

Results For BTTM 2nd sem May 2018

	Tota						Diffrenc
Sub	I	APP	Pass	fail	C Pass	U Pass	е
BTTM 201	31	30	25	5	83.33%	73.94%	9.39%
BTTM202	31	30	26	4	86.66%	74.65%	12.01%
BTTM203	31	30	25	5	83.33%	69.72%	13.61%
BTTM204	31	30	20	nil	100%	67.61%	32.39%
BTTM205	31	30	24	6	80%	66.20%	13.8%
BTTM206	31	30	24	6	80%	69.01%	10.99%
BTTM207	31	30	30	nil	100%	94.37%	5.63%
BTTM208	31	30	30	nil	100%	83.80%	16.20%

Rusults For B.sc 1st Sem Decmber 2016

	Tota						
Sub	I	Арр	Pass	fail	C Pass	U Pass	Difrence
English	72	68	57	11	83.82%	84.29%	0.47%
Chemistry	72	68	34	34	50.00%	65.81%	15.81%
Maths	72	68	7	61	10.29%	41.99%	31.7%
Physics	72	68	28	40	41.17%	49.41%	8.24%

Rusults For B.sc 1st Sem Decmber 2017

	Tota						Diffrenc
Sub	I	APP	Pass	Fail	C Pass	U Pass	е
English	47	45	35	10	77.77%	75.94%	-1.83%
Chemestr							
у	47	45	23	22	51.11%	55.94%	-4.83%
Maths	47	45	6	39	13.33%	37.74%	-24.41%
physis	47	45	32	13	71.11%	52.12%	18.99%

Rusults For B.A 1st sem Decmber 2016

	Tota						Diffrenc
Sub	1	APP	Pass	fail	C Pass	U pass	е
English	219	206	127	79	61.65%	58.41%	3.24%
Hindi	219	206	148	58	71.84%	55.95%	15.89%
SKt	14	14	9	5	64.28%	71.96%	7.70%
History	56	56	27	29	48.21%	54.42%	6.21%
Pol							
science	54	54	31	23	57.4%	49.75%	7.65%
Eco	51	51	21	30	41.11%	40.12%	0.99%
Soglogy	49	48	39	9	81.25%	68.02%	13.23%
Geograpy	46	46	5	41	10.86%	40.46%	-33.60%
psy	43	43	27	16	62.79%	61.77%	1.02%
music-v	20	20	16	4	80.00%	32.87%	47.13%
music-i	19	19	17	2	89.47%	28.16%	61.31%
H science	49	49	20	29	40.81%	66.01%	-25.2%
phy-edu	32	32	25	7	78.12%	24.80%	62.32%

 $2.12 \ How \ does \ IQAC \ Contribute/Monitor/Evaluate \ the \ Teaching \ \& \ Learning \ processes:$

The IQAC obtained feedback from parents, students and alumni and tried to implement the suggestions received. The services in the library were improved on their suggestion. Internet was made accessible to them.

2.13 Initiatives undertaken to	owards faculty development
--------------------------------	----------------------------

Faculty / Staff Development Programmes	Number of faculty benefitted
Refresher courses	Nil
UGC – Faculty Improvement Programme	01(Poonam Almadi)
HRD programmes	NIL
Orientation programmes	01 (Bhairvi)
Faculty exchange programme	NIL
Staff training conducted by the university	NIL
Staff training conducted by other institutions	01 Parul Rana
Summer / Winter schools, Workshops, etc.	01 (Neelam) +01 (Poonam Almadi)
Others	
National Seminars	07(Krishna,Amita,Meenal, Roopam,Preeti,Sonia, Bhairavi
Subject Expert	Ms Amita

2.14 Details of Administrative and Technical staff

Category	Number of Permanent Employees	Number of Vacant Positions	Number of permanent positions filled during the Year	Number of positions filled temporarily
Administrative Staff	06	08	Nil	08
Technical Staff	03	03	Nil	04

Criterion – III

3. Research, Consultancy and Extension

3.1 Initiatives of the IQAC in Sensitizing/Promoting Research Climate in the institution

Faculty members are encouraged to attend seminars, workshops, training, programmes etc.

3.2 Details regarding major projects NIL

	Completed	Ongoing	Sanctioned	Submitted
Number				
Outlay in Rs. Lakhs				

3.3 Details regarding minor projects NIL

	Completed	Ongoing	Sanctioned	Submitted
Number				
Outlay in Rs. Lakhs				

3.4 Details on research publications

	International	National	Others
Peer Review Journals			
Non-Peer Review Journals			
e-Journals			
Conference proceedings	01 (Poonam		
	Almadi)		

3.5 Details on Impact factor of publications: NA

Range		Average	h-index	Nos. in SCOPUS	
-------	--	---------	---------	----------------	--

3.6 Research funds sanctioned and received from various funding agencies, industry and other organisations NIL

Nature of the Project	Duration Year	Name of the funding Agency	Total grant sanctioned	Received
Major projects PhD				
Minor Projects				
Interdisciplinary Projects				
Industry sponsored				
Projects sponsored by the University/ College				
Students research projects (other than compulsory by the University)				
Any other(Specify)				
Total				

3.7 No. of books published NIL	i) With ISBN 1	Nc	Chapter	rs in Edite	ed Boc	
ii) W 3.8 No. of University Department	ithout ISBN No				_	
UGC- DPE	SAP	CAS		ST-FIST	me/funds	
3.9 For colleges Auton INSPI		CPE CE		BT Star S ny Other	Scheme (specify)	
3.10 Revenue generated through c	consultancy	NIL				
3.11 No. of conferences	Level	Internationa	l National	State	University	College
organized by the Institution NIL	Number Sponsoring agencies					
3.12 No. of faculty served as expe	erts, chairpersor	ns or resource	persons			
3.13 No. of collaborations NIL	Internatio	nal N	Vational		Any other	
3.14 No. of linkages created durin	g this year	NIL				
3.15 Total budget for research for	current year in	lakhs : NIL				_
From Funding agency From Management of University/College Total						
3.16 No. of patents received this	year Type	of Patent		Nu	mber	
	Nationa	1	Applied Granted			
NIL	Internat	ional	Applied Granted			
	Comme	rcialised	Applied Granted			

3.17 No. of research awards/ recognitions received by faculty and research fellows

year								Of the institute - NIL	in the
J									
wh	o are Pl	culty from the h. D. Guides			NIL				
and	studen	ts registered u	nder them		NA	-			
3.19 N	lo. of Pł	n.D. awarded l	by faculty fro	om the I	nstitution		NIL		
3.20 N	lo. of Re	esearch schola	rs receiving	the Fell	owships (I	Newly en	rolled + e	xisting ones)	
	•	JRF	SRF		Project	Fellows [Any other	
3.21 N	o. of stu	udents Particij	pated in NSS	events:		-		~	
						sity level	01	State level	
					Nation	al level		International leve	
3 77 N	lo of st	tudents partici	nated in NC(Covento	s: NA				
5.22 1	0. 01 50	fucients purifier		e event		rsity leve	1	State level	
						nal level		International lev	el
3.23 N	lo. of A	wards won in	NSS:		NIL				
					Univer	sity level		State level	
					Nation	al level		International leve	el 📃
/ _ /									
3.24 N	lo. of A	wards won in	NCC:		NA			a i i	
						sity level		State level	
2.05.1		, . ,	<i>,</i> •••••	1	Nation	al level		International leve	
3.25 N		xtension activi			Г				
		versity forum		College	forum	Yes		r	
	NCC			NSS	L	Yes		y other Yes	
		De	etail of Exter	nsion ac	tivities is g	given belo	OW.		

DATE	NO OF STUDENTS	DESTINATION
6 TH MARCH,2018	49	DELHI
14 th &15th MARCH,2018	90	JAIPUR

Responsibility

Women cell activities (2017-2018)

Various activities and workshop were held in the college campus for the students free of cost from the grant received in the women cell.

1. Personal grooming workshop was held from 11th Sep to 6th Oct 2017. The students were taught various grooming and do-it- yourself tips to enhance their personality.

2. Fine arts workshop was held from 11th Sep to 26th Oct 2017. The students were taught cartooning, poster making, rangoli, painting, etc. The girls participated in zonal youth festival and won 3 rd position in both rangoli and poster making.

3. Self-defence workshop was held in the month of Sep 2017. Various defence moves were taught to the students which is the need of the hour.

4. Classical dance workshop was held from 18th Sep to 25th Oct 2017. Kathak dance was taught to the girls as skill enhancement and personality development programme. One of the girl students, Simran Ali participated in the zonal and inter zonal youth festivals and won first prize in both the events.

5. Self-defence demonstration was given by women police personnel to help the girl develop safety move on 19th Jan 2018.

6.On the occasion of Women's Day on 8th March 2018, slogan writing and debate competition were held in the college campus. Photographs of various activities has been forwarded to Ms. Pooja Singh, Asst. Prof. to upload on college portal.

7. Inter college competiton '**Yugantar**' was held at PT. JLN College, FBD on 15th Feb 2018. The team of our college participated in the quiz competiton and won 3rd prize

8. K.L. Mehta Dayanand College, Faridabad celebrated Women's Day on 8th March. Our college students **PUSHPA (BSC III), REKHA (BBA II), ARCHNA (BBA II), PRIYAL(BTM I) and SONY (BTM I)** participated in wall painting and poster making and slogan writing competitions and won accolades for the college.

9.On 16th March 2018 "**a motivation talk**" on health awareness and women empowerment was given by an NGO worker, Tarun Sharma. The students benefitted immensely from his inspirational talk.

NSS Activities Session 2017-18

Like last year, the year 2017-18 was another year with vibrant NSS activities. The basic objectives of the NSS is to enhance and enrich the social consciousness of students. The scheme is intended to provide an opportunity to students to engage in constructive social action, programmes, develop team spirit and gain skills. The detail of various activities during the session 2017-18 are as follow:

Annual progress report of NSS Activities (2017-18):

1.	Tree Plantation	2 Aug 2017	Total Plantation :200 saplings
			NSS Participants =82
2.	Organic tree plantation	4 Aug 2017	Total plantation :5 saplings
	plantation		NSS participants =10
3.	Poster competition	11 Aug 2017	"Beti Bachao Beti Padhao" Poster making
			competition
			NSS participants =30
4.	Survey by Jan	7 Sep 2017	Jan kalyan survey by DC office
	Kalyan Abhiyan		NSS Participants =82
5.	Scholarship by	17 Sep 2017	Conduction of scholarship programme
	Mahindra Finance		NSS participants =10
	<u></u>	24.6 - 2017	
6.	Extempore session	21 Sep 2017	On the spot topic by bowl session
			NSS participants =50
7.	Mehandi	7 Oct 2017	Mehandi competition organized at college
	competition		level
8.	Rally organization	Oct 2017	HIV awareness rally
9.	Cleaning drive	Nov 2017	Cleanliness Drive(BBA Dept) and awareness
9.	Cleaning drive	Nov 2017	Cleanliness Drive(BBA Dept) and awareness

		1
		provided to various college students by NSS.
10. Cleaning drive	8 Jan2018	Cleanliness Drive in college campus and
		Swachh Bharat awareness programme
11. Communal Harmony	8/11 Jan 2018	Clothes collection
12. Cloths distribution	11 Jan2018	Clothes distribution to needy persons
13. Distribution of	13 Jan 2018	Distribution of scholarship to 52 students by
scholarship		Mahindra Finance corporation
14. Women Safety	19Jan2018	Women safety and awareness programme
programme		by Faridabad police
15. Vending machine model	8 Feb 2018	Making of vending machine model
16. College work	8 MAR 2018	NSS STUDENTS Provide services at college
		level
17. RTI lecture	30 MAR2018	NSS Volunteer attend RTI LECTURE at
		MDU,Rohtak

<u>Music</u>

INTERZONAL YOUTH FESTIVAL				
Date	Place	No. of participants	No. of items	prizes
11.11.2017	University Institute of Law and Management Studies, Gurugram	1	Western Solo	2 nd Prize
11.11.2017	University Institute of Law and Management Studies, Gurugram	6	Western group song	2 nd prize
11.11.2017	University institute of law and management studies, Gurugram	7	Haraynvi folk orchestra	2 nd prize
12.11.2017	University institute of law and management studies, Gurugram	1	Classical dance solo	1 st prize
12.11.2017	University institute of law and management studies, Gurugram	7	qawwali	1 st prize

INTERZONAL YOUTH FESTIVAL				
Date	place	No. of partcipants	No. of items	prizes
18.11.2017	Mdu Rohtak	1	Western solo	2 nd prize
19.11.2017	Mdu Rohtak	1	Classical dance solo	1 st prize

LITERATURE CELL ACTIVITIES			
Date	place	Name of item	prizes
14.9.2017	Gcw Fbd	Hindi Diwas	
20.9.2017	Gcw Fbd	Pt. Deendayal Diwas	
11.11.2017	Youth festival	1.poetry 2.bhashan	
30.1.2018	Aggarwal college Ballabgarh	Kahani Lekhan (Story writing)	1 st prize
6.3.2018	GGDSD College Palwal	1.kavita 2.bhashan pratiyogita	1 st prize 3rd prize
26.2.2018	Pt. JLN PG Govt College Fbd	Hindi kavita	1 st prize
15.3.2018	DAV College Fbd	Sanskrit Shloka ucharan	3 rd Prize
2.4.2018	DAV College Faridabad	Bhashan	
21.2.2018	Gcw fbd	Hindi kavita	3 rd consolation

Criterion – IV 4. Infrastructure and Learning Resources

4.1 Details of increase in infrastructure facilities:

Facilities	Existing	Newly created	Source of Fund	Total
Campus area	6.2 acre	New Teaching	Govt	
		Block	Under	
		Constructed	RUSA	
Class rooms	19	04	Govt	23
Laboratories	14	01	Govt	15
Seminar Halls	01			
No. of important equipments purchased				
$(\geq 1-0 \text{ lakh})$ during the current year.				
Value of the equipment purchased during				
the year (Rs. in Lakhs)				
Others				

4.2 Computerization of administration and library

- Admissions are done online.
- Online issue and return of books.
- E books are available.

4.3 Library services:

	Existing		Newly added		Total	
	No.	Value	No.	Value	No.	Value
Text Books						
Reference Books						
e-Books						
Journals						
e-Journals						
Digital Database						
CD & Video						
Others (specify)						

4.4 Technology up gradation (overall)

	Total Computers	Computer Labs	Internet	Browsing Centres	Computer Centres	Office	Depart- ments	Others
Existing	161 PC and 2 Servers	129 PC and 02 Servers	7 + 02 LAN with 32 Nodes each	0	0	0	0	0
Added	10							
Total	171 PC and 2 Servers	141 PC and 02 Servers	7 + 02 LAN with 32 Nodes each	0	0	10	09	11

4.5 Computer, Internet access, training to teachers and students and any other programme for technology upgradation (Networking, e-Governance etc.)

Internet facility is accessible to students and teachers. Language lab is also functioning.

- 4.6 Amount spent on maintenance in lakhs :
 - i) ICT
 - ii) Campus Infrastructure and facilities
 - iii) Equipments
 - iv) Others

Total :

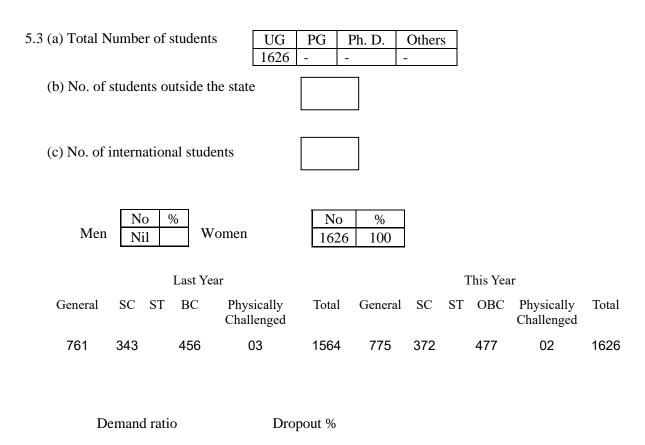
Criterion – V 5. Student Support and Progression

5.1 Contribution of IQAC in enhancing awareness about Student Support Services

Students are aware of the support services available to them. Notices are put up on the notice board. They are given scholarships, Meritorious students from financially weak background are also engaged and paid under 'Earn while you learn' scheme. The Red Cross committee of the college distributes sweaters to needy students annually.

5.2 Efforts made by the institution for tracking the progression

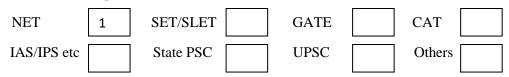
Alumni Association has been formed. Students are invited to college once a year, however no official data-base has been created to keep record of student progression.



5.4 Details of student support mechanism for coaching for competitive examinations (If any)

Books related to some of the competitive exams are purchased out of library grant.			
No. of students beneficiaries	NA		

5.5 No. of students qualified in these examinations: Record not available



5.6 Details of student counselling and career guidance

1. Tutorial groups are formed wherein the students interact.

2. Counselling sessions are held (with the teachers) at the time of admission.

3. Women Cell, NSS, Legal Literacy Cell, Placement Cell, Red Cross, Road Safety Club etc organize such activities as would create social awareness.

No. o	f students	benefitted
-------	------------	------------

940

5.7 Details of campus placement :

On campus			Off Campus
Number of Organizations Visited	Number of Students Participated	Number of Students Placed	Number of Students Placed

46

Women cell activities (2017-2018)

Various activities and workshop were held in the college campus for the students free of cost from the grant received in the women cell.

1.Personal grooming workshop was held from 11th sep to 6th oct 2017. The students were taught various grooming and do-it- yourself tips to enhance their personality.

2. Fine arts workshop was held from 11th sep to 26th oct 2017. The students were taught cartooning, poster making, rangoli, painting, etc. The girls participated in zonal youth festival and won 3 rd position both in rangoli and poster making.

3.Self-defence workshop was held in the month of Sept 2017. Various defence moves were taught to the students which is the need of the hour.

4.Classical dance workshop was held from 18 sep to 25 oct 2017. Kathak dance was taught to the girls as skill enhancement and personality development programme .one of the girl student, Simran Ali participated in the zonal and inter zonal youth festival and won first prize in both events.

5.Self-defence demonstration was given by women police personnel to help the girl develop safety move on 19th Jan 2018.

6.On the occasion of Women's Day on 8th march 2018, slogan writing and debate competition were held in the college campus. Photographs of various activities have been forwarded to Ms. Pooja Singh, Asst. Prof. to upload on the college portal.

7. Inter college competition '**Yugantar**' was held at PT. JLN PG Govt. College, FBD on 15th Feb 2018 and team of our college participated in the quiz competition and won 3rd prize

8. K.L. Mehta Dayanad College, Faridabad celebrated Women's Day on 8th March. Our college students **PUSHPA (BSC III), REKHA (BBA II), ARCHNA (BBA II), PRIYAL(BTM I) and SONY (BTM I)** participated in wall painting, poster making and slogan writing competition and won accolades for the college.

9.On 16th march 2018 "**a motivation talk**" on health awareness and women empowerment was given by an NGO worker Mr.Tarun Sharma .The girls benefited immensely from his inspirational talk..

Women Cell works in the direction of gender sensitization. One of the objectives of the institution is to instil confidence among students and to empower them to take right decisions.

State/ University level 0 National level	0	International level	0
No. of students participated in cultural events State/ University level 27 National level	0	International level	0
5.9.2 No. of medals /awards won by students in Sports	, Games and	l other events	
Sports : State/ University level 0 National leve	1 0	International level	0
Cultural: State/ University level 0 National leve	1 0	International level	0
5.10 Scholarships and Financial Support			
	Number o students	f Amount	
Financial support from institution			
Financial support from government(SC/BC/ Merit)	SC-323 BC-31	45,22,000/	-
Financial support from other sources	52	10000 Eac Student	h
Number of students who received International/ National recognitions			
5.11 Student organised / initiatives		F	
Fairs : State/ University level 1 National level		International level	
Exhibition: State/ University level 1 National level		International level	
 Note:2 Job fairs-1) GCW Sec 14 Gurgaon (9/3/18) Total Participants-30 Girls; Offer letters from various compa Note: Science Exhibition (Inter District Science Exhibition a 2 students bagged 2nd prize in Geography. 5.12 No. of social initiatives undertaken by the students 	-		
5.13 Major grievances of students (if any) redressed: Library from students. The problem of lack of regular staff was solved, to s			

Criterion – VI

6. Governance, Leadership and Management

6.1 State the Vision and Mission of the institution

Vision: -

In the true spirits of the college motto 'No Deliverance without knowledge' it has been our consistent effort to focus our attention on the all-round development of the personality of our young budding students. "To strive, to seek, to find and not to yield" has been undeclared motto of this college.

Mission: -

•To create academically conducive environment in college.

•To promote goodwill and congeniality among students.

•To inspire them to respect human life and environment.

•To empower them to discriminate between the right and the wrong.

•To motivate them to fight social evils with courage, conviction and compassion.

Objectives

• Building such skills among students as will enable them to become financially independent women.

•Making them rise above the three Cs-Caste, Colour & Creed and work for establishing social peace and harmony.

•Developing their personality in a way that they become good human beings- confident and responsible citizens of the world.

6.2 Does the Institution has a management Information System

1. The principal is at the helm of the affairs of the college.

2. Administrative duties are assigned to the faculty by constituting various committees comprising of a convener and three members.

3. Administrative and financial sanction is obtained before undertaking any job.

4. Staff meetings are held to discuss the plans and implementations made and executed by the institution.

5. The College is governed by the guidelines issued by the directorate and the university from time to time.

6.3 Quality improvement strategies adopted by the institution for each of the following:

6.3.1 Curriculum Development

Curriculum is designed at university level. Some of the members are Members of Board of studies at the university level. (Ms. Shashi, Asstt Prof Physical Education & Ms. Shalini Khurana, Asst.Prof. BAJMC).

6.3.2 Teaching and Learning

80% Teaching is done through conventional method of delivering lectures. This is complimented by lab work in practical subjects, Edusat, smart class room, language lab in other subjects. Students are also enrolled in Spoken Tutorial Classes & also given lectures through power point presentations in smart class rooms.

6.3.3 Examination and Evaluation

Exams are conducted by the university. Students are evaluated at college level also on the basis of class tests, assignments and attendance in the class.

6.3.4 Research and Development

Faculty members are encouraged to undertake research projects. They are granted study leave for the purpose. Three faculty members are pursuing their PhD.

6.3.5 Library, ICT and physical infrastructure / instrumentation

The college has taken over the possession of new science block. The construction of new academic block near completion. Maintenance and renovation is done when required. Automation of books is complete. 348 books were purchased this year besides a printer, scanner, bar code printer. Three journals have also been subscribed.

6.3.6 Human Resource Management

Teaching and non-teaching staff members are encouraged to attend professional development programs. Students too are involved in extension programs and extracurricular activities.

6.3.7 Faculty and Staff recruitment

Regular appointments are made by the government. The principal engaged the required number of teaching and non-teaching staff.

6.3.8 Industry Interaction / Collaboration

The students of job-oriented courses like BBA, BAJMC, BTTM are sent for training or internship to industry, offices or local news channels.

6.3.9 Admission of Students

Admissions were done online on the basis of merit. The whole process was transparent .1564 students were enrolled in 06 courses.

6.4 Welfare

scheme for

Teaching	Loan facility, study leave, child care leave
Non teaching	Wheat advance, Uniform, cycles
Students	Free education i.e No tuition Fee, Scholarships, Earn
	while you learn, Extension Programme

6.5 Total corpus fund generated	NIL			
6.6 Whether annual financial audit h	as been done	Yes 🖌	No	

6.7 Whether Academic and Administrative Audit (AAA) has been done?

Audit Type	External		Internal	
	Yes/No	Agency	Yes/No	Authority
Academic	Yes	DGHE	Yes	Principal
Administrative	Yes	DGHE	Yes	Principal

6.8 Does the University/ Autonomous College declares results within 30 days?

For UG Programmes



For PG Programmes

No

6.9 What efforts are made by the University/ Autonomous College for Examination Reforms?

It has been made mandatory for students to pass university exam independent of the marks she has obtained in internal assessment.

Yes

6.10 What efforts are made by the University to promote autonomy in the affiliated/constituent colleges?

There is a provision for college to work in the direction of obtaining autonomy.

6.11 Activities and support from the Alumni Association

Alumni Association has been formed. Students become members by paying one-time fee of Rs. 50/-. Get together is arranged for them from time to time. At that time feedback about the institution is also obtained.

6.12 Activities and support from the Parent – Teacher Association

No formal Parent-Teacher Association has been formed. However, the feedback from parents is obtained and their suggestions are welcomed. The parents can meet the teachers any day during free time to know or discuss the academic status of their ward.

6.13 Development programmes for support staff

The staff are sent on training from time to time.

6.14 Initiatives taken by the institution to make the campus eco-friendly

Trees are planted every year. College premise is kept clean and green. Dustbins have been kept at different places. Bio waste is buried in the pit. Rain water harvesting is in practice. Solar lights have been fixed.

Criterion – VII

7. Innovations and Best Practices

- 7.1 Innovations introduced during this academic year which have created a positive impact on the functioning of the institution. Give details.
 - 1. Admissions were done online.
 - 2. All the books in the library were automated and are now issued online.
 - 3. Biometric attendance of all staff members was started.
 - 4. College Data was uploaded on M.D.U Portal.
- 7.2 Provide the Action Taken Report (ATR) based on the plan of action decided upon at the beginning of the year
 - 1. The possession of new science block was taken over.
 - 2. The construction of new academic block is nearing completion.
 - 3. NAAC peer team visited the college in March 2015 and the college improved its grade from C to B.
- 7.3 Give two Best Practices of the institution (please see the format in the NAAC Self-study Manuals)

Rain water harvesting & Tree plantation

*Provide the details in annexure (annexure need to be numbered as i, ii,iii)

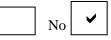
7.4 Contribution to environmental awareness / protection

1. Environmental studies is taught in the Ist year of every UG program. It is a compulsory and qualifying subject.

Yes

- 2. Tree plantation is done every year.
- 3. Rallies were taken out to create awareness against the use of plastic bags.
- 4. Cleanliness campaign was organized in the college for a week.

7.5 Whether environmental audit was conducted?



7.6 Any other relevant information the institution wishes to add. (for example SWOT Analysis)

S (Strength)

1. The students are disciplined and respectful. It is a ragging free premise.

2. They enthusiastically take part in different activities- cultural, athletic- organised under the auspices of various Societies, Cells and Clubs in the college and at district, state and national level.

3. Teachers are conscientious and dedicated.

4.Good infrastructure.

W (Weaknesses)

1. Most of the students are from weak socio-economic background.

2. Their communication skills are poor.

3. They lack in confidence and exposure.

O (Opportunities)

1. Ample opportunities are provided to students to take part in extra-curricular activities.

2.Facilities like gymnasium, computer labs with internet, language lab, canteen, potable water are available to students.

3.Job oriented courses facilitate their placement.

4. Educational tour is also arranged for them every year.

T (Threats)

1.Scarcity of class rooms.

2. Scarcity of regular teaching faculty.

8. Plans of institution for next year

- 1. Scheduling of Parents Teachers meeting in the beginning of the session.
- 2. Already counseling cell is working but stress management of students near exam time will be taken up by the faculty
- 3. Documentary on activities, achievements and working of college will be prepared and played to the students in smart classroom in next academic session.
- 4. Suggestion box to be used by students for feedbacks/problems
- 5. College to have its own plant nursery
- 6. Lawn maintenance near Rusa block stage
- 7. Installation of drinking water near Badhana hall for outsiders and parents
- 8. Repair of administrative block, boundary wall, old commerce block and Badhana hall.
- 9. Maintainence of record of lecture shortage of students, counselling and meeting with their parents
- 10. Smart I-cards for students and faculty teaching and non-teaching.

Name _____

_

Name ______

Signature of the Coordinator, IQAC

Signature of the Chairperson, IQAC

Annexure I

Abbreviations:

CAS	-	Career Advanced Scheme
CAT	-	Common Admission Test
CBCS	-	Choice Based Credit System
CE	-	Centre for Excellence
COP	-	Career Oriented Programme
CPE	-	College with Potential for Excellence
DPE	-	Department with Potential for Excellence
GATE	-	Graduate Aptitude Test
NET	-	National Eligibility Test
PEI	-	Physical Education Institution
SAP	-	Special Assistance Programme
SF	-	Self Financing
SLET	-	State Level Eligibility Test
TEI	-	Teacher Education Institution
UPE	-	University with Potential Excellence
UPSC	-	Union Public Service Commission
